Extended reading in Art


Each project comes with additional reading.


These are some suggestions of books that you can loan from the Library, Art department or buy online.


Some of the books will provide you with interesting information and some will help to go into more detail about materials and techniques that you will be using in lessons.


There are also interactive books, where you can record your own drawings and ideas.

"The more that you read, the more things you will know. The more that you learn, the more places you'll go." —Dr. Seuss













You can ask Mrs Waller for help in choosing a book, to suit your level of reading ©

Year 8 - Project 1 portraiture (part 1)







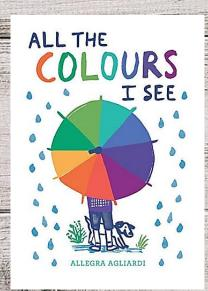





What Mrs Waller


This is a fantastic selection of books to get you started with portraiture. says... You will be learning about the history of portraiture, including how portraits have changed. From realistic oil paintings to the famous term 'selfie' The best advice I can give to improve your portrait drawing is to practice...you will find your own portrait drawing style, becoming more confident, and I cant wait to see it!

Year 8 – Project 1 portraiture (colour theory and doodlebombing part 2)















What Mrs Waller These books will help you to explore colour theory and the technique of doodling in more detail. You will be learning about the artist Hattie Stewart in the second half of the project, an artist who was inspired by pop Art. Andy Warhol was one of the artists who initiated the Pop Art movement so hope you enjoy reading some of these and remember that creativity is at the heart of Art. Have fun exploring!








Year 8 - Project 2 Marine Life (part 1)







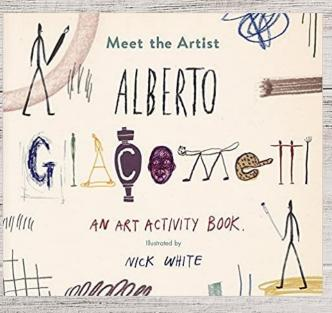





what Mrs Waller
says...
Now that you have learnt more
about drawing, shading and
about drawing, shading and
proportion, its time to explore the
sea and abstract Art.
We are starting with Marine life in
We are starting with Marine life in
with your general knowledge
help with your general knowledge
help with your general knowledge
about the sea, marine life and
abstract art, including the artist we
abstract Art is a very popular
Abstract Art is a very popular
movement that has appeared
throughout Art over the centuries.

i <u>Year 8 – Project 2 Marine Life (part 2)</u>
















Papier Mâché











What Mrs Waller


You will be learning all about modelling and papier Mache this term. We will continue to use Rex Ray abstract patterns as a source of inspiration and firmly get to grips with making our very This is the perfect opportunity to jump own piece of abstract art. out of your comfort zone, take risks, explore different materials, colours and techniques. Start by reading a little about papier Mache and how other artists have used this technique.


i <u>Year 8 – Project 3 Indian Art (part 1)</u>







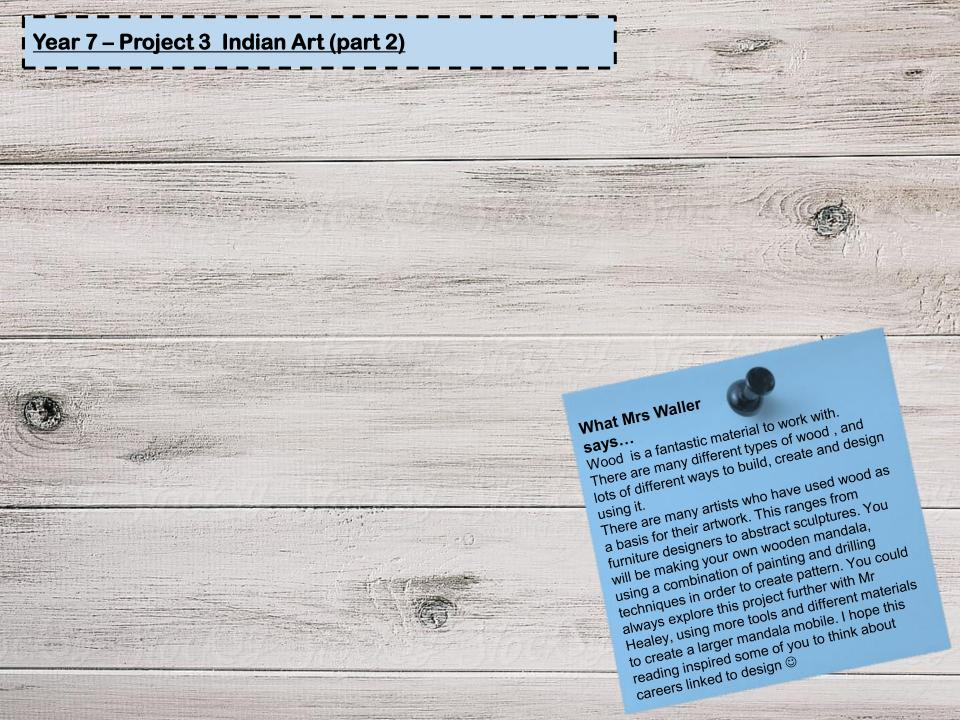




Susanne F. Fincher

What Mrs Waller

One of things that makes Art so great is how it links to many other topics you study. Indian Art is based on patterns, religion and symmetry. Learning how to make Indian Art can be very relaxing. You will be exploring mandalas and produce an Indian animal using the elephant God Ganesh as a source of inspiration. Have fun reading about the Indian religion and looking at the beautifully detailed, colourful artwork along the way!



Year 8 - Just for fun

Here is a collection of books that are all story based. They are light hearted, easy reading, that all have some Artist knowledge or skill links within them. So grab a quiet spot and one of these short books to enjoy. I hope you like them.



